

Bernie Spang Director, Strategy and Marketing, IBM Database Software and Systems

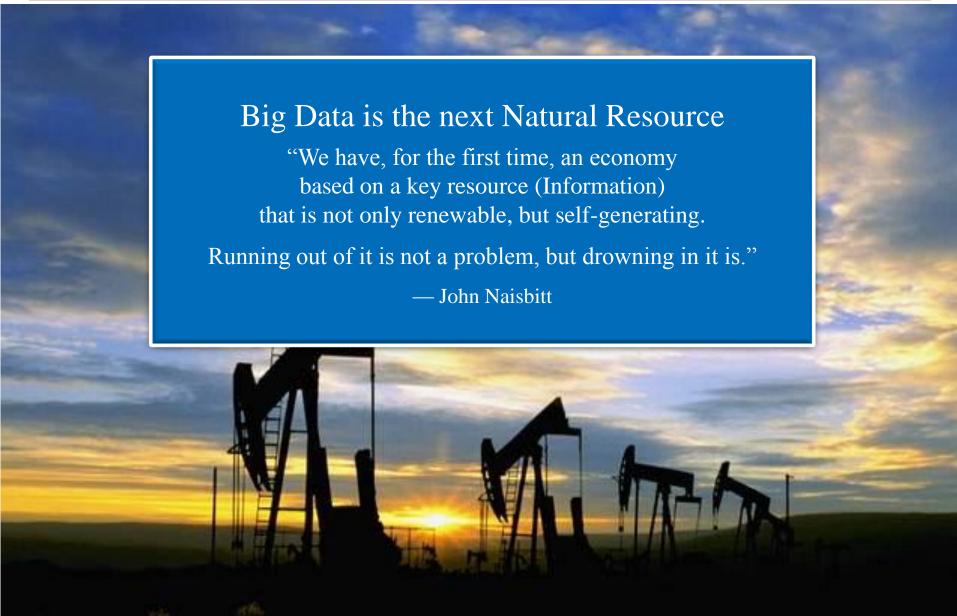


Kevin Brown Chief Architect, IBM Information Management











Big Data is All Data and All Paradigms

Transactional & Application Data

Enterprise Content

Social Data

Sensor Data









- Volume
- Structured
- Throughput

- Variety
- Unstructured
- Volume

- Variety
- Unstructured
- Veracity

- Velocity
- Structured
- Ingestion



New Opportunity is Fueled by Disruptive Technology Factors







Internet of Things

33 billion **Billions of smart** RFID tags devices embedded into our world instrument our world today 24 billion Devices connected The world is to the internet by 2020 becoming more interconnected and more complex ... 534 billion Dollars in mobile transactions by 2015 **Interconnecting** these smart devices creates a 50% Of businesses plan to **Central Nervous System** adopt more collaborative sourcing models



Sensor Data Brings New Applications Across Industries

Utilities

- Weather impact analysis on power generation
- Transmission monitoring
- Smart grid management

Manufacturing

- Asset location and performance
- Event management and response



Financial Services

- Fraud detection based on biometrics
- Risk management

Health & Life Sciences

- Remote healthcare monitoring
- Epidemic early warning system
- ICU monitoring

Logistics & Transportation

- Fleet management and dispatch
- Weather and traffic impact on logistics and fuel consumption

Military and Law Enforcement

- Real-time surveillance and movement detection
- Situational awareness
- Cyber security detection





Healthcare Industry

Healthcare industry uses sensors to remotely monitor vital signs of patients, track critical equipment, under treatment. Monitoring of these vitals are utmost important in providing the right care at the right time to ensure patients are treated well especially in critical situations

Example Data Points

Vital signs (heart rate, temperature, blood pressure, etc.)

EKGs, ECGs

Asset/device location

Potential Benefits

Faster clinician insight into real-time data Faster response and diagnoses

Proactive intervention

Medical device tracking

Applicability

Neo-natal care

Critical/Intensive care

Emergency response

Home/remote healthcare





Intelligent Transportation/Fleet Management

A vehicle tracking system uses sensors installed in vehicles to collect several data points over time for business intelligence.

Example Data Points

Vehicle location

Rate of acceleration

Average speed

Idle time

Seat belt use

Potential Benefits

Optimize driver route/time

Predict vehicle shortages

Improve driver safety

Proactive vehicle maintenance

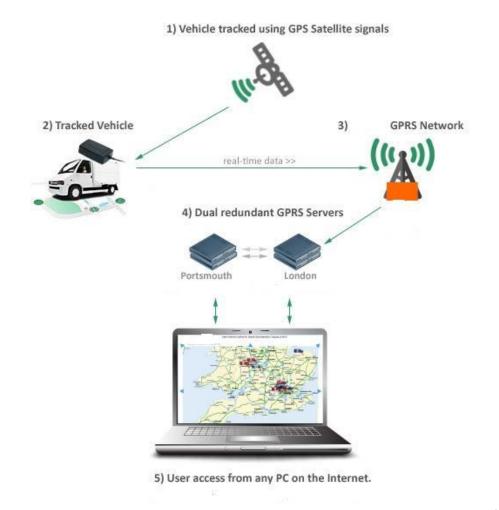
Reduced environmental impact

Applicability

Insurance (usage-based rates, theft prevention)

Fleet management (rental cars, moving vans, delivery trucks, etc.)

Urban transit – Bus and taxi management





Process-Driven Manufacturing Plants

Process-driven businesses such as power plants, gas, oil & water utilities, and machinery manufacturing are under continual pressure to optimize business processes to increase quality and reduce costs. Sensor-based data generated throughout the manufacturing process provides critical information to deliver business benefits

Example Data Points

Asset location

Environmental data

Equipment condition and operations data

Defect Data

Potential Benefits

Optimize asset management

Reduce cost of plant operation

Proactive maintenance

Minimize defective product

Reduce environmental impact

Applicability

Energy & Utilities Chemicals and Petroleum Machinery Manufacturing (cars, farm equipment, military equipment, etc.) Mining & Metallurgy







Energy & Utilities Smart Metering

Utilities companies are deploying smart meters to consumers' homes to automatically record utility usage at frequent intervals. They capitalize on the smart meter data to optimize energy purchases, resolve service issues guickly and improve power reliability while also helping customers reduce consumption and cut costs.

Example Data Points

Asset location

Environmental data

Equipment condition and operations data

Defect Data

Potential Benefits

Optimize asset management

Reduce cost of plant operation

Proactive maintenance

Minimize defective product

Reduce environmental impact

Applicability

Energy & Utilities

Chemicals and Petroleum





Why is Sensor Data Unique?

Massive sets of

Streaming data



Unpredictable data arrival Data persistence not required Analyze data-in-motion continuously Predefined queries

Time series data



Time-sequenced data arrival with geo-spatial location Data always persisted to disk Analyze stored data for trending and patterns Predefined and ad hoc queries



IT Challenges of Sensor Data Applications

- Sensors output data repeatedly over specified time intervals
 - Data system must be able to receive and process data at extremely high input velocities
- Data output is time-sequenced resulting in a different structure
 - Data system must be able to store large volumes of data in a scalable fashion and allow near real-time access to it
- Data naturally includes geospatial information
 - Data system must be able to efficiently store, correlate, and analyze data with repect to time and location
- There is a higher need to deal with communication failure
 - Data system must be extremely reliable and continue to operate in case of hardware failures
- Queries may need to access sensor data along with relational data
 - Data system must provide near real-time analysis of the collected data



IBM Big Data Landscape



InfoSphere BigInsights


Hadoop-based low latency analytics for variety and volume

Hadoop



InfoSphere Information Server
High volume data integration
and transformation

Information Integration



Stream Computing



IBM InfoSphere Streams
Low Latency Analytics for
Streaming Data

Structured Database



IBM DB2 and Informix Warehouse Software Large volume structured data analytics





IBM Informix TimeSeries
Machine Data Mgmt &
Operational Analytics



IBM Smart Analytics
System
Operational Analytics on
Structured Data



IBM PureSystems

Expert integrated systems





TerraEchos combines
InfoSphere Streams + Informix
to support covert intelligence and
surveillance systems

Need

 Provide covert surveillance capabilities to detect, classify, locate and act on threats to a highly sensitive national lab

Benefits

- Faster, more intelligent response to any threat with real-time analysis of 42 TB streaming data daily
- Tracks all intrusion events in spatial context for unprecedented insight and response to potential threats
- Embedded data management provides high data availability to critical applications and eliminates need for DBAs

"We are capturing and reducing a tremendous amount of digital acoustic data and running intensive computational statistical analysis, all in one-fourteenth of a second." ~ Dr. Alex Philp, President and CEO, TerraEchos, Inc.



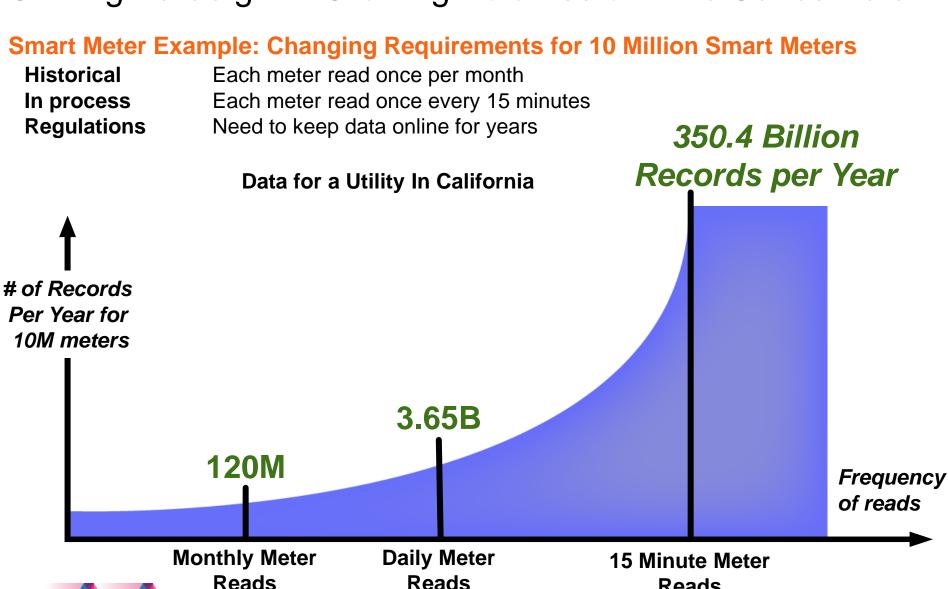
Time Series Data is BIG DATA

- Large amounts of data cause problems in 2 areas:
 - It's expensive and difficult to manage
 - Massive storage space required
 - Sophisticated partitioning schemes needed
 - Frequent reorganization leads to downtime
 - Poor query/analytic performance affects quality of service
 - Compliance reports must be completed before the end of each day
 - Customer portal queries must be handled in a timely manner
 - Customer billing must be completed each day





Shifting Paradigm – Growing Volumes of Time Series Data



Reads

Reads



Traditional Time Series Storage VS Informix TimeSeries

Traditional Table Approach

Meter_id	Time	KWH	Voltage		ColN
1	1-1-11 12:00	Value 1	Value 2	******	Value N
2	1-1-11 12:00	Value 1	Value 2		Value N
3	1-1-11 12:00	Value 1	Value 2	*****	Value N
***			***		NAME OF THE PERSON OF THE PERS
1	1-1-11 12:15	Value 1	Value 2	*****	Value N
2	1-1-11 12:15	Value 1	Value 2		Value N
3	1-1-11 12:15	Value 1	Value 2	*****	Value N
***					4.4.4

Informix Time Series Approach

Meter_id	Series
(1)	[(1-1-11 12:00, value 1, value 2,, value N), (1-1-11 12:15, value 1, value 2,, value N),]
2	[(1-1-11 12:00, value 1, value 2,, value N), (1-1-11 12:15, value 1, value 2,, value N),]
3	[(1-1-11 12:00, value 1, value 2,, value N), (1-1-11 12:15, value 1, value 2,, value N),]
4	[(1-1-11 12:00, value 1, value 2,, value N), (1-1-11 12:15, value 1, value 2,, value N),]





Accessing TimeSeries Data with Informix

- Access through standard tabular view
 - Makes TimeSeries look like a standard relational table
- SQL Interface
 - -100+ functions
- Extensive library of API functions
 - -Write your own functions in Stored Procedure Language (SPL), "C", Java





Informix TimeSeries for Smarter Energy & Utilities

Oncor changes data management platform for Meter Data Management to deliver benefits throughout their value chain, from suppliers to consumers.



powered by Informix TimeSeries

Smarter Business Outcomes

- Provide customers better insight and control over how they use energy
- Automated outage management
- Accelerate time-to-value from smart meter data
- Minimize system and storage costs

Smarter Big Data Solution

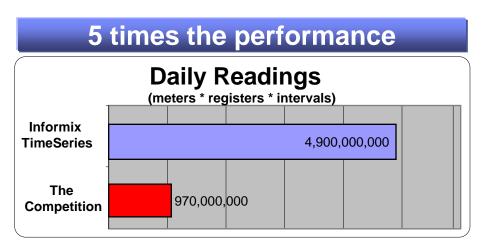
- 500% faster processing of meter data
- 80% less storage space required
- Consistent, scalable performance yields highly predictable costs

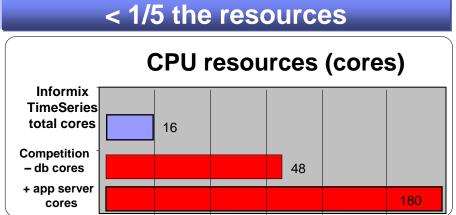




Informix TimeSeries vs Relational Database Systems

Comparison of Published Benchmarks for Meter Data Management





... with significantly simpler management using a single node system

No additional installations or license fees required for time series and spatial capabilities!

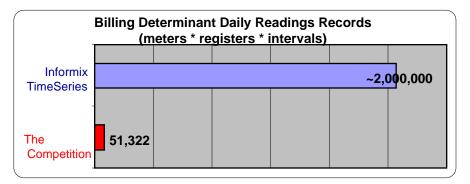
Comparison based on published Oracle benchmark http://www.oracle.com/us/industries/utilities/utilities-meter-data-exadata-wp-486477.pdf

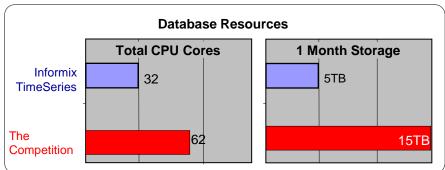




Landys + Gyr GridStream MDM Benchmark for Meter Data Management

		Doily		Total D	I Month ()t I		Daily	Data Read Performance					
	Meters	MARC I 7 I		Cores			s/w	Processing Time	Register Data	Interval Data	Register & Interval VEE	Billing Report	
Informix TimeSeries	30M	3B	192 GB	32	5TB	90	N/A	5h 50m	33K	320K	266K	2000K	
The Competition	30M	3B	192 GB	62	15TB	30000	Yes	11h	13K	255K	129K	51K	P





- > 38 times reporting performance
- > 4 times daily processing performance


... with significantly less resources

Delivers unbeatable low Total Cost of Ownership (TCO) for Utilities





The Defense Advanced Research Projects Agency (DARPA) enhances safety of US soldiers with devices that monitor exposure to explosive blasts



The data-logging Blast Gauge measures pressure, head acceleration, and time, to help correlate blast events with injuries. The compact device weighs less than one ounce, making it easy for soldiers to wear.

What's smart?

- Soldiers wearing small devices that capture thousands of data points per second about the severity of explosions
- Medics having instant access to device data to determine blast severity and provide appropriate level of medical care

Smarter Outcomes

- Better diagnosis and treatment of brain injuries will save billions of dollars in health care costs
- Soldiers will suffer fewer incidents of traumatic brain injury



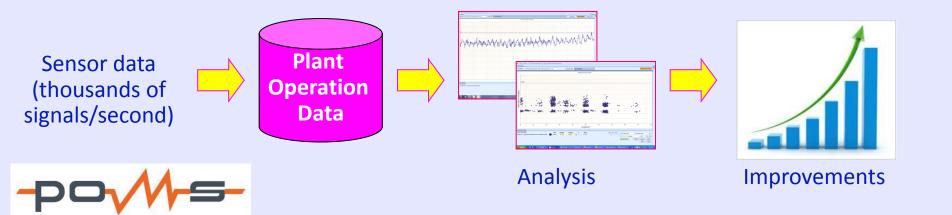
powered by Informix TimeSeries







Chronos POMS – Plant Operation Management System



Specially Designed for:

- Power Plants
- Water Utilities
- Petrol Chemical Process Plants

Powerful Analytical Tools for:

- Condition Monitoring critical facilities
- Performance Monitoring overall plant activities
- Preventive Maintenance all equipment etc.

powered by Informix TimeSeries







Informix TimeSeries Summary of Key Strengths

- Informix TimeSeries feature solves the big data challenge of time series data
 - Up to 66% less storage required
 - Analytical workloads run orders of magnitude faster using Informix TimeSeries
 - Supports relational, time series, and spatial data all in the same query
 - Delivers enterprise-class quality of service
- Little-to-no time spent on normal database maintenance tasks
 - Self-managing capabilities automatically sense and respond to changes
 - On average, Informix requires less than 60 minutes of 1 DBA time/week
 - Upgrades done without downtime







Learn more by visiting www.ibm.com/informix